# The Effects of High School Non-promotion on High School Graduation, College, and Career Outcomes

PI: Taylor Delaney, Ph.D., University of Oklahoma and MLDS Center Research Staff Sponsor: David Blazar, Ph.D., University of Maryland, College Park and MLDS Center Research Staff

Presented at the MLDS Center Research Series, November 17, 2023

## Background

- Non-promotion occurs when student do not advance to their next grade level
- Promotion versus non-promotion is determined using grades, credit attainment, test scores
- Promotion/non-promotion criteria are set at the LEA level and enforced by individual high schools
  - Credit attainment cut-offs
  - Administrative discretion
- We know a lot about non-promotion in early grades (i.e., 3<sup>rd</sup>-grade grade retention), but less about non-promotion in high school

## Current Study

#### **Research Questions:**

- 1. Does non-promotion in high school impact the likelihood of graduation?
  - 1. Do these impacts vary by student characteristics?
  - 2. Do these impacts vary by grade-level?
- 2. Does non-promotion in high school impact students' college outcomes?
- 3. Does non-promotion in high school impact students' early career outcomes?

**Contributions:** Focuses on later-grade non-promotion & expands outcomes past high school graduation

Data: Maryland Longitudinal Data System Center

**Methods:** descriptive patterns of non-promotion, propensity score matching, linear probability models

## Sample Selection

- Grades 9-12 in 2013-2016
  - Must be observed in 9<sup>th</sup> grade
- Traditional Public Schools
- No school switchers
- Removed students non-promoted more than once

## Measuring Outcomes

**HS Graduation:** Does student ever graduate high school (measured up to 2020)?

**College Enrollment:** Conditional on HS graduation, does student ever enroll in college (measured up to 2020)?

**1-year college persistence:** Conditional on college enrollment, do students enroll in a second year of college (3 semesters of enrollment)?

**Developmental coursework:** Conditional on college enrollment, do students enroll in developmental coursework in college?

Wages/visibility 1yr: Limited to students expected to graduate HS by 2018

Wages/visibility 2yrs: Limited to students expected to graduate HS by 2017

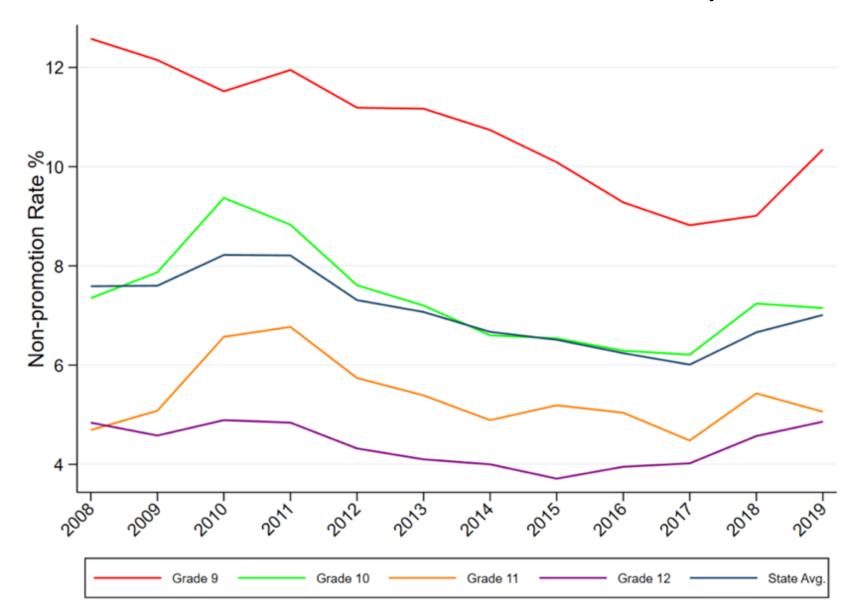
## Cohorts

Year Begins 9 <sup>th</sup> grade	2013	2014	2015	2016	2017	2018	2019	2020
2013	HS	HS	HS	Expected HS grad.	Outcomes	Outcomes	Outcomes	Outcomes
2014	X	HS	HS	HS	Expected HS grad.	Outcomes	Outcomes	Outcomes
2015	X	X	HS	HS	HS	Expected HS grad.	Outcomes	Outcomes
2016	X	X	X	HS	HS	HS	Expected HS grad.	Outcomes

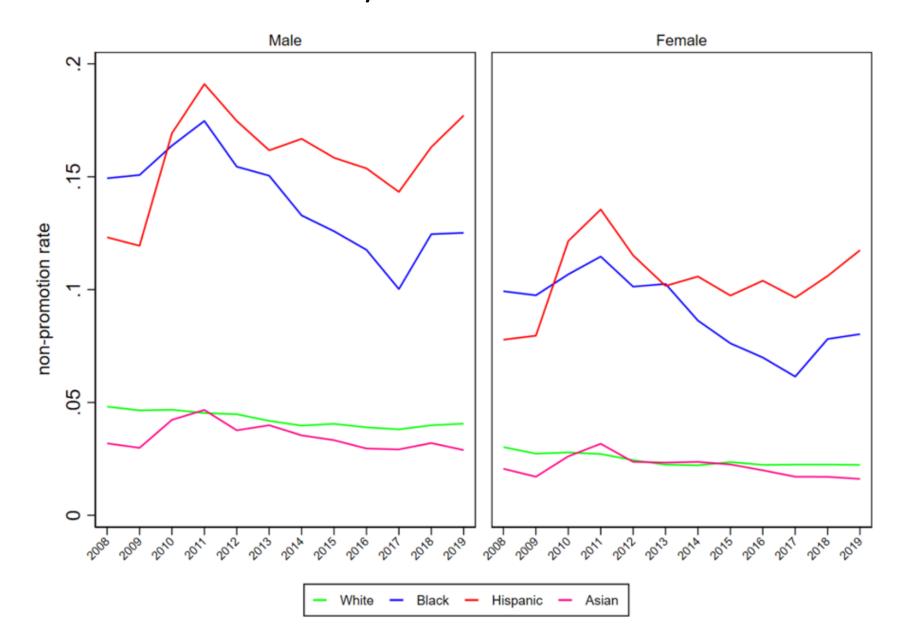
## Matching Controls & Fixed Effects

- School fixed effects
- Grade 9 cohort year
- Grade 9 controls:
  - Demographics: race, ethnicity, gender
  - Credits earned
    - Credits earned by subject: ELA, math, science, social studies
  - GPA
  - # classes failed
    - Classed failed by subject: ELA, math, science, social studies
  - Indicators of whether students took: AP, IB, dual enrollment courses

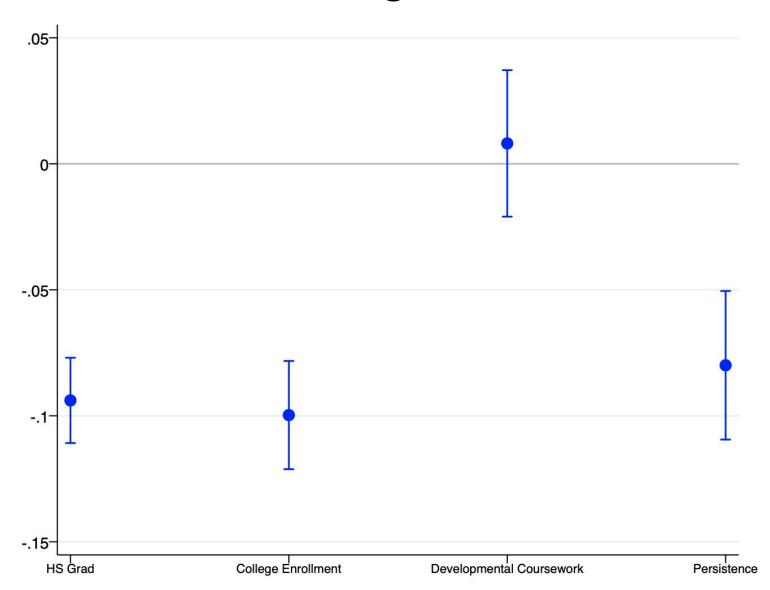
## Non-Promotion Rates Over Time, By Grade



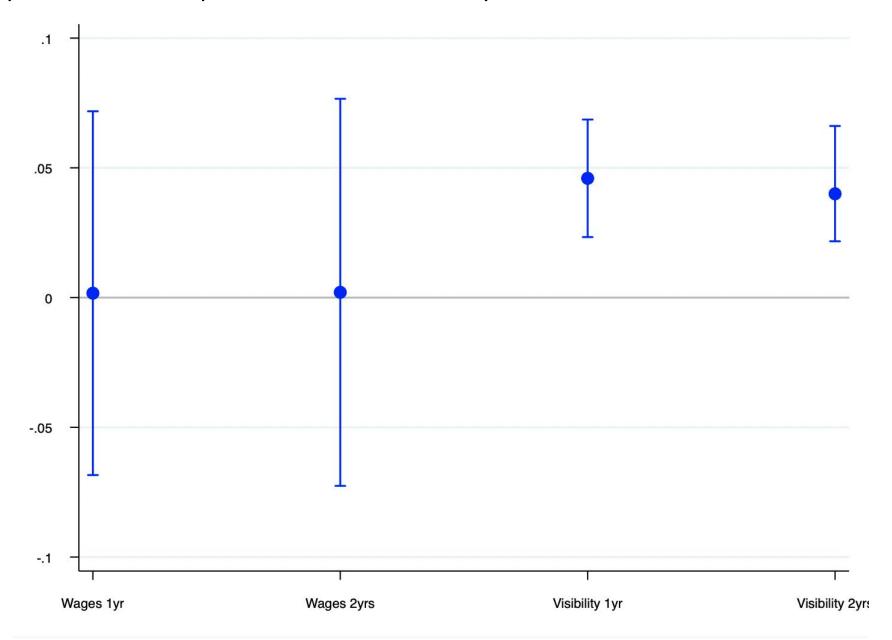
### Non-Promotion Rates by Student Characteristics



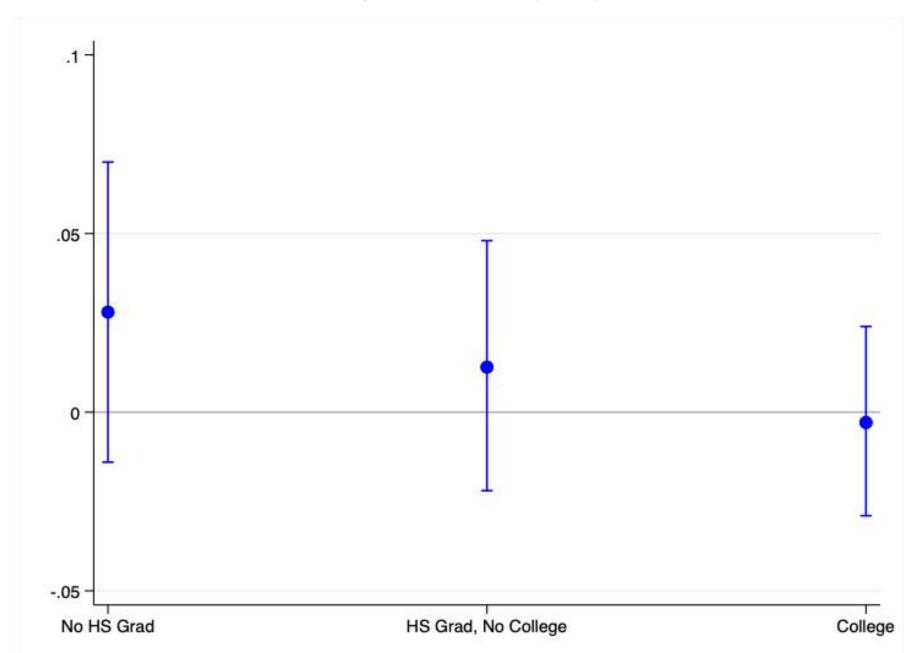
# The Impact of Non-promotion on HS Graduation and College Outcomes



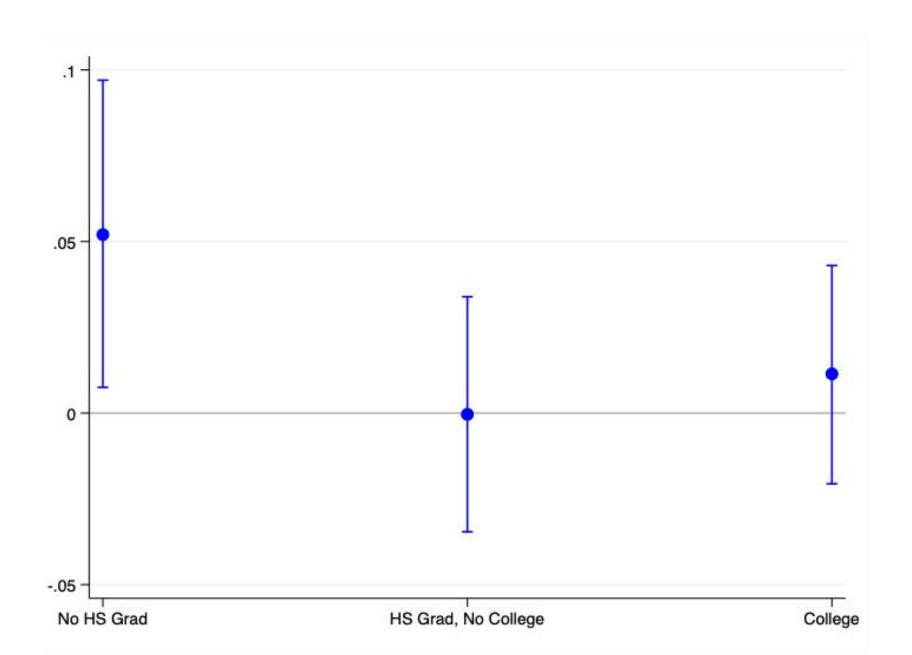
#### The Impact of Non-promotion on Early Career Outcomes



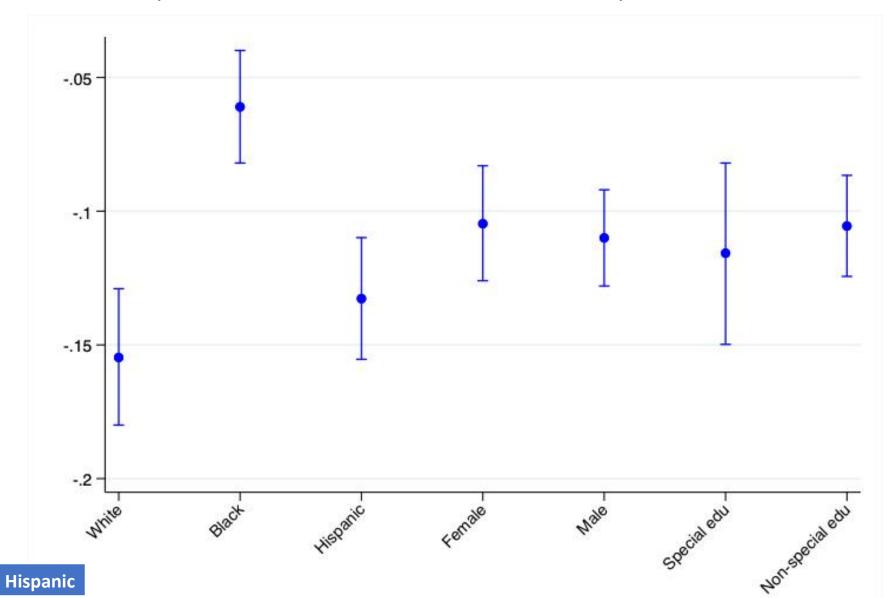
#### Wage Visibility 1 year



#### Wage Visibility 2 years



#### The Impact of Non-promotion on HS Graduation by Student Characteristics



White

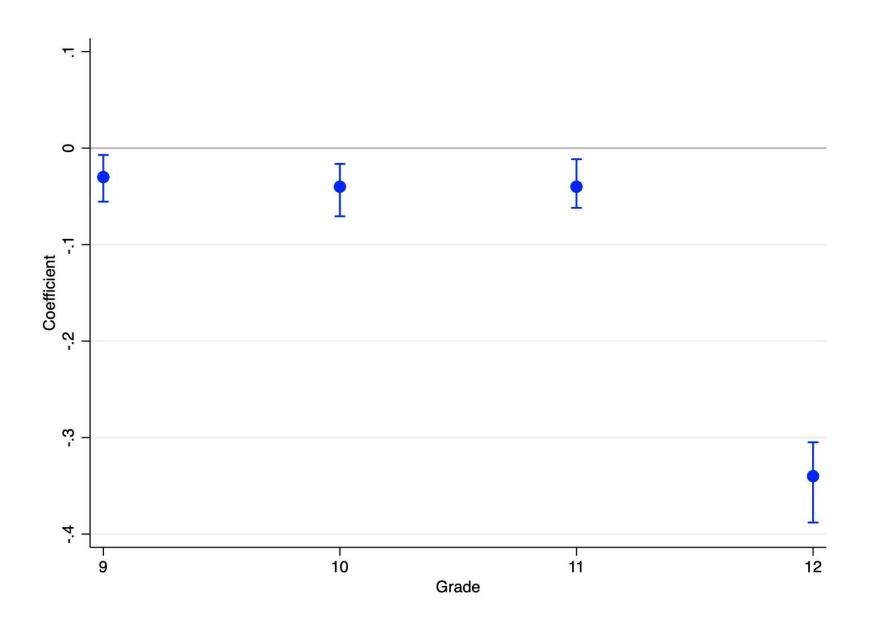
91%

Black

87%

80%

#### The Impact of Non-promotion on HS Graduation by Grade



## Summary of Results

- Immediately raises risk of high school dropout
- Decreased likelihood of college enrollment and persistence
- Increases likelihood of developmental education in college
- Increased likelihood of wage visibility (employment)

#### Limitations

- Knowledge of interventions accompanied with non-promotion
  - Summer school, additional in-school services
- PSM and omitted variables
- Disentangling impact of non-promotion versus underlying characteristics that led to non-promotion
- Limited sample for labor market outcomes
  - Workers within MD, no federal employees, no self-employed

#### Conclusions

- Consistent evidence that non-promotion limits academic attainment
- Implications students may be diverting more time to work force and career entry
  - Potential for this pattern to reverse over time
- Results contribute to discussions of how to increase college and career readiness amongst students
  - Intervention strategies
- Variation in treatment effects across student groups and grade levels

## Thank You!

# Questions?

**Contact Information:** 

Taylor Delaney

delaney@ou.edu

(732) 379-8508